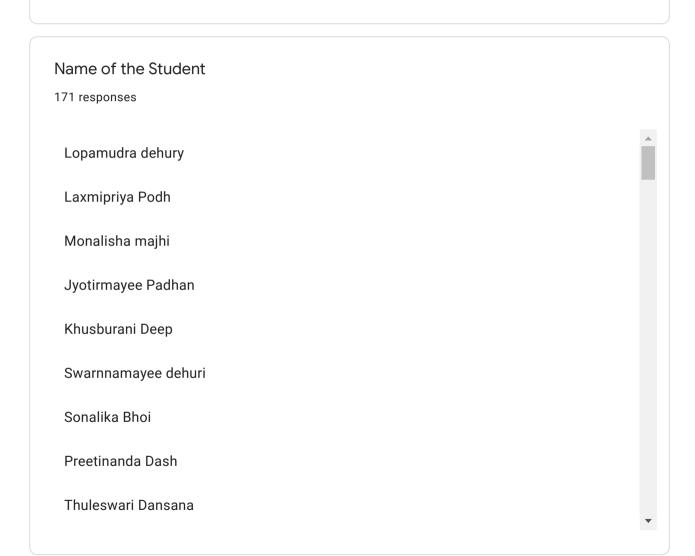
Students' Feedback on Curriculum

171 responses

Publish analytics





Roll No. 171 responses



Class 171 responses +3 +3 2nd year +3 3rd year +3 final year +3 1st year +3 3rd year +3 second year +3 first year B.A(Arts)



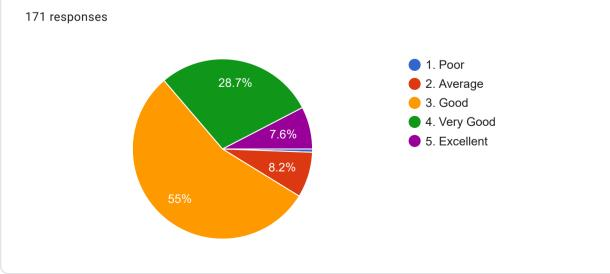
Semester 171 responses 5th 6th 3rd 3rd semester 6th semester 5th semester 1st semester 4th 5th semester



Department 171 responses 40 33 (19.3%) 30 18 (10.5%) 20 15 (8.8%) 13 (7.6%) 8 (4.7%) 10 6 (3.5%) 4 (2.3%) 4 (2.3%) 1 (2.1) (0.6%) (0.6%) (2.1) (1) (0.6%) (1.0.6%) 1 (0.6%) (0.6%) (1.0.6%) (1.0.6%) (1.0.6%) (1.0.6%) Chemistry English Hindi Home science Psychology Economic Dep... English honours **Physics** Science History

Direction

1. How do you rate the syllabus of the courses that you have studied in relation to the competencies expected out of the course? course content/ syllabus.

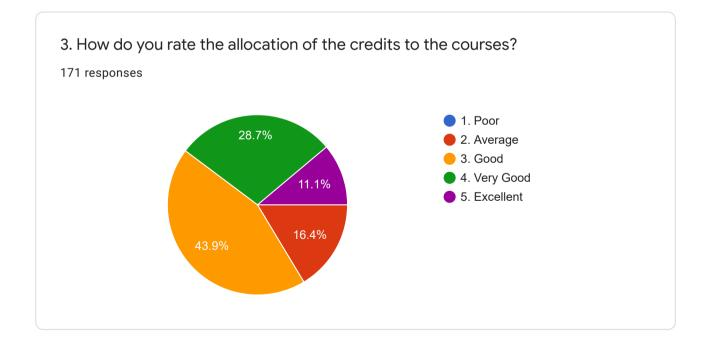




2. How do you rate the relevance of the units in syllabus relevant to the course?

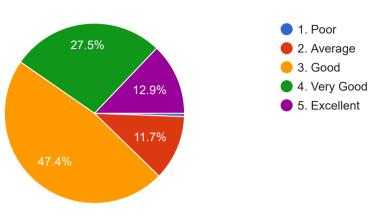
171 responses

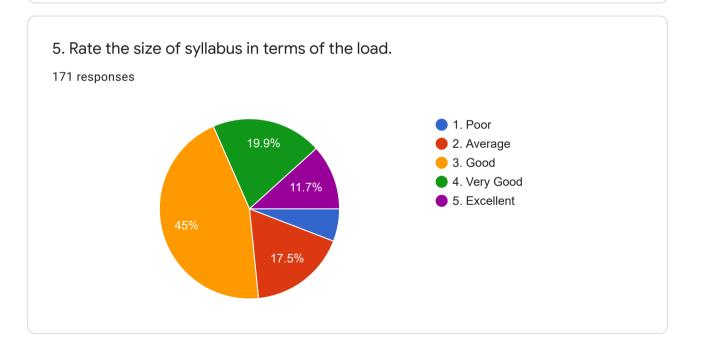
1. Poor
2. Average
3. Good
4. Very Good
5. Excellent





4. How do you rate the offering of the electives in terms of their relevance to the specialization streams?171 responses

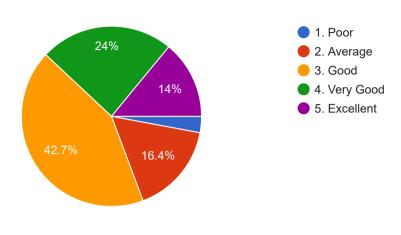


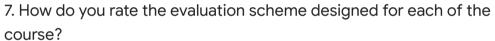


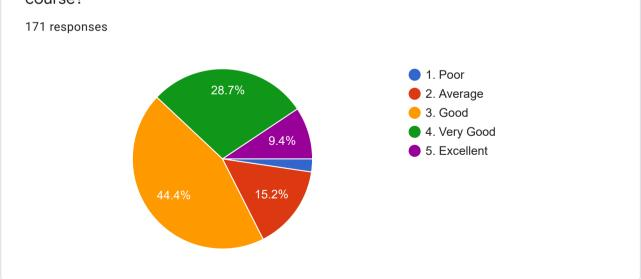


6. Rate the courses in terms of extra learning of self learning considering the design of the courses.

171 responses



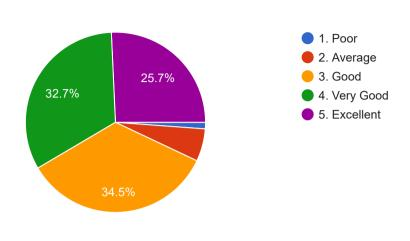




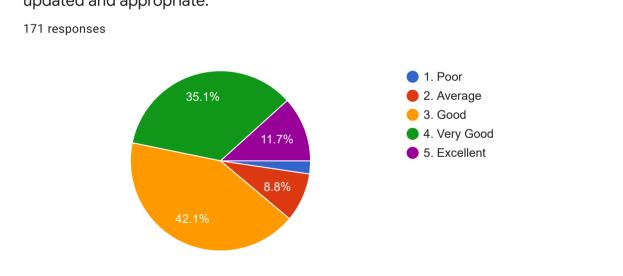


8. The course/ syllabus of this subject increased my knowledge and perspective in the subject area.

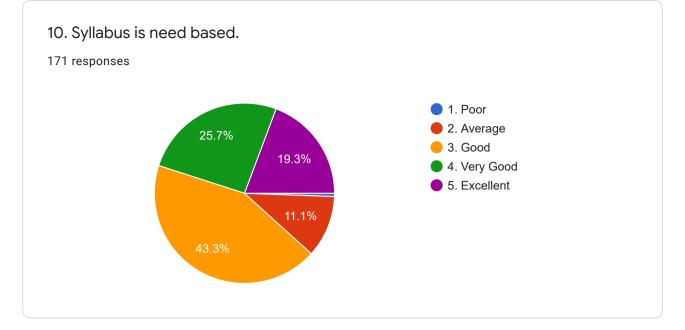
171 responses

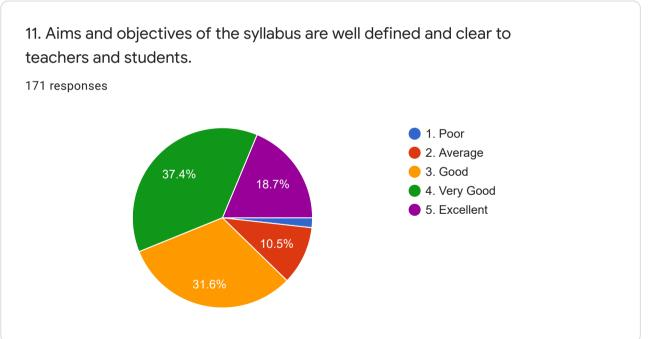


9. The books prescribed/ listed as reference materials are relevant, updated and appropriate.











Any other comments(s):	
171 responses	^
No	
Nothing	
Academic year	
No comments	
Good	
no	
Academic year	
Yes	
	•

This content is neither created nor endorsed by Google. Report Abuse - Terms of Service - Privacy Policy

Google Forms

